

TFIX-8ST-TOOL SETTING TOOL

Accessory for installation of screw fixing TFIX-8ST with T40 bit







Product information

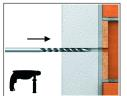
Features and benefits


- Integrated disc facilitates optimum TFIX-8S installation, setting the flange flush with the surface of the insulation
- User-friendly enables fast and easy installation
- Torx-40 bit type

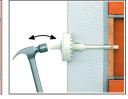
Applications


- Façade construction (ETICS)
- · Polystyrene boards
- Polyurethane boards
- · Mineral wool


Installation guide







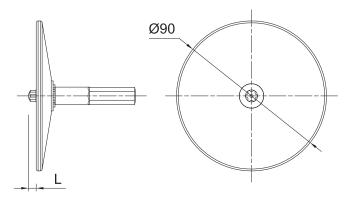




- 1. Drill a hole of required diameter and depth
- 2. Lightly tap the plastic sleeve through the insulation material into hole with a hammer, until fixing depth is reached
- 3. When using the TFIX-DEVICE the teeth should be embedded in the insulation material after hammering.
- 4. Embedment depth of min 25mm in A,B,C,D materials and 65mm in Aerated Concrete Block
- 5. Drilling depth of min 40mm in A,B,C,D materials and 80mm in Aerated Concrete Block
- 6. Apply steady axial pressure, ensuring the disc of the setting tool is kept perpendicular to the fixing axis.



Product information



		Diameter	Length	
Product Code	Bite type	d		
		[mm]	_	
TFIX-8ST-TOOL	torx-40	90	15	

Product commercial data

	Diameter	Length [m]	Quantity [pcs]			Weight [kg]			Bar Codes
	[mm]		Вох	Outer	Pallet	Вох	Outer	Pallet	
TFIX-8ST-TOOL	90	15	1	16	384	0.30	4.8	145.2	5906675056654